# SERIES 19 SMART FAILSAFE ELECTRIC ACTUATOR



## Standard Features (All Sizes)

- Compact: Perfect for OEM and skid manufacturers
- **OLED Screen:** Displays valve position, alarms (such as an over torque condition)
- Push Buttons: Used to calibrate/adjust end positions, local controls
- Multi-voltage: 95 VAC to 265 VAC or 24 VAC/VDC
- Motor: Reversing, brushless DC motor
- Capacitor Discharge System: A capacitor is used in place of batteries for failsafe mode
- Selectable Fail Position: Fail close is standard; fail as is or fail open are options
- Gear Train: Permanently lubricated steel gears
- Corrosion Resistant Enclosure: NEMA 4X PC/PET enclosure with stainless steel trim
- **ISO** mounting configuration
- Electrical Connection: NEMA 4X cable gland with two-meter cable
- Position Indication: Highly visible beacon position indicator
- **LED Position Indication:** RED closed, GREEN open, BLUE fault
- Manual Override: Manually cycle valve via electroless nickel-plated hex key
- Auxiliary Contacts: Open and closed dry contacts rated 0.1 Amp @ 250 VAC, 0.5 Amp @ 30 VDC
- Alarm Contacts: Dry contacts rated 0.1 Amp @ 250 VAC, 0.5 Amp @ 30 VDC for alarm status (over torque, as an example)
- Space Heater: Internally wired to limit condensation
- CE Compliant: All actuators are CE labeled and compliant
- 75% Duty Cycle: Extended duty cycle is ideal for high cycling applications
- Output Torque: Series 19 electric actuators have an output torque range from 177 in-lbs to 442 in-lbs
- QR Code: Links to user manual; includes wiring schematic
- Simple Wiring: Wiring technique is the same for all voltage units
- Local Controls: Used with OLED and push buttons, a user can locally open or close units via password

## **Specifications**

 Sizes:
 \$20FS, \$50FS, \$110FS

 Torque:
 177 in-lbs to 973 in-lbs

**Voltage**: 95 VAC to 265 VAC 1 Ph 50/60 Hz

**Amp Draw:** 0.18 Amp for S20 0.24 Amp for S50

0.90 Amp for \$110

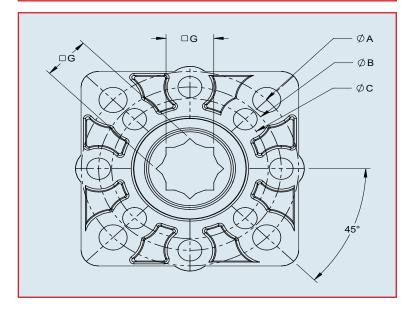
Electrical Connection: NEMA 4X cable gland with two-meter

color coded-cable

Max Ambient Temp: 150° F

**Cycle Time per:** Per 90 degrees: 10 seconds

Enclosure: NEMA 4X



### **Output Dimensions**

Size	Α	В	С	G
S20	F05 (M6)	FO4 (M5)	F03 (M5)	14MM
S50	F07 (M8)	F05 (M6)	N/A	14MM
S110	F07 (M8)	F05 (M6)	N/A	17MM

#### Weight (lbs)

Size	S20	S50	S110
Weight	Weight 1.7		4.8

### **Engineering Data**

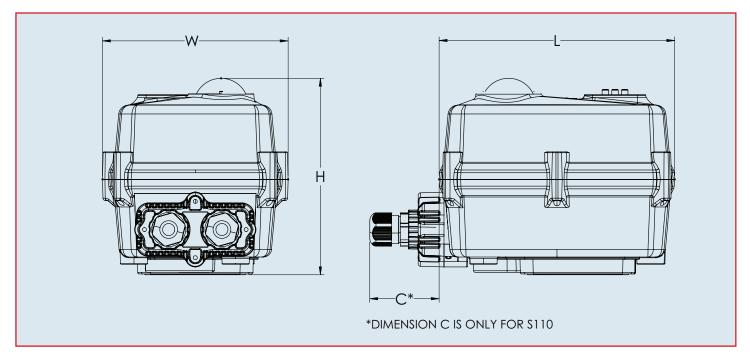
	Torque (in-lbs)	95-265 VAC		24 VAC/VDC		Cycle time per 90
Model		Amp Draw	Duty Cycle	Amp Draw	Duty Cycle	degrees (seconds)*
S20FS	177	0.18	75%	0.96	75%	10
S50FS	442	0.24	75%	1.20	75%	10
S110FS	973	0.90	75%	4.80	75%	10

Amp draw is considered locked rotor

\*Cycle times are approximate

Duty cycle shown for ambient temp (73° F)

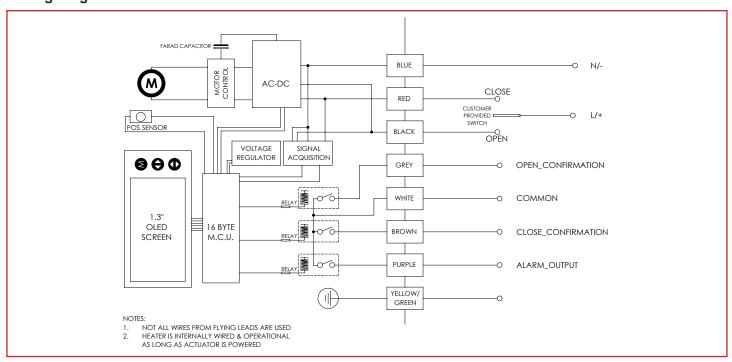
## SERIES 19 SMART FAILSAFE ELECTRIC ACTUATOR



## Dimensions (inch)

Size	L	w	Н	С
S20	4.01	2.76	3.54	N/A
S50	5.13	4.33	4.72	N/A
S110	5.75	4.53	4.80	1.69

### Wiring Diagram



### Sample Specification

All Series 19 SAV smart failsafe electric actuators shall have a brushless DC motor that accepts multiple voltages, permanently lubricated steel gears, NEMA 4X PC/PET enclosure with stainless steel trim, visual beacon indication, ISO 5211 valve mounting platform, manual override, and be CE compliant. Actuator shall be of capacitor discharge design with no batteries, and be selectable as fail as is, fail open, or fail close upon loss of supply power. Standard features shall include a heater, one set of dry contacts for PLC confirmation, field selection of fail position, one set of dry contacts for alarm reporting, LED indicator for position and alarm conditions, an OLED screen with push buttons, local controls, and a QR code that links to its user manual and wiring schematic.